
K Atlas of Aging™

A publication of Baxter Consulting Group www.BaxterConsultingGroup.com/atlasofaging

2017

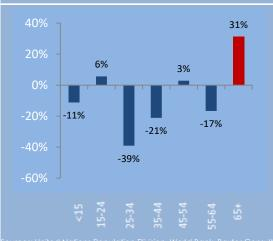
Belarus

Percent of Population Age 65+, 2017



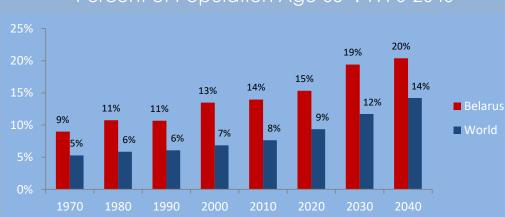
Based on the percent of its population age 65+ in 2017, Belarus ranks #47 out of 201 nations and territories in the world, and #8 out of 10 in Eastern Europe.

ces: United Nations Population Division, World Bank, Baxter Consulting Group calculations



Change in Population by Age: 2015-2035

In Belarus, the age 65+ population will increase 31% between 2015 and 2035 (compared to an 89% increase globally during this period). Meanwhile its total population will shrink 8%. For comparison, Belarus's age 65+ growth rate ranks #186 out of 201 nations and territories in the world, and #5 out of 10 in Eastern Europe.



Percent of Population Age 65+: 1970-2040

Source: United Nations Population Division, World Banl

© Baxter Consulting Group, 2017. All rights reserved

"Old Age" Dependency Ratio



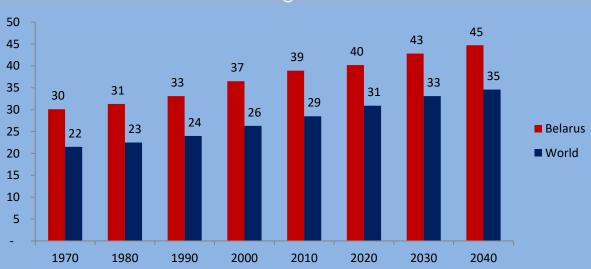
ources: United Nations Population Division, World Bank, Baxter Consulting Group calculations

Nhat is a dependency ratio?

An "old age" dependency ratio is the number of people age 65+ per 100 "working age" people age 20-64. It is therefore intended to measure burden on the working population to provide pensions and support for retirees.

How does Belarus compare?

The old age dependency ratio in Belarus is 21.4. This means there are 21.4 people age 65+ per 100 people age 20-64. Based on this ratio, Belarus ranks #50 out of 201 nations and territories in the world, and #7 out of 10 in Eastern Europe, in terms of pressure on working populations to support retirees.



Median Age: 1970-2040

In 2015, the median age in Belarus was 39.6. The country ranks #40 out of 201 nations and territories in the world, and #6 out of 10 in Eastern Europe.

At Birth

Life Expectancy (Age) At Age 65



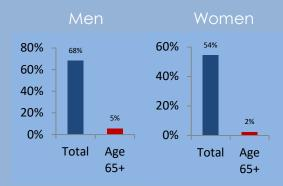
Total life expectancy at birth among all men and women born in Belarus is projected to average 71.7 from 2015-2020, ranking #120 out of 201 nations and territories in the world, and #8 out of 10 in Eastern Europe.

: United Nations Population Division, World Bank, the CIA World Factbook, Baxter Consulting Group calculations

65.9

77.4

Labor Force Participation Rate, 2015



The combined labor force participation rate among men and women age 65+ in Belarus was 3.2% in 2015, ranking #172 out of the 180 nations and territories for which this is measured.

ces: International Labor Organization, Baxter Consulting Group calculations

* Eastern Europe includes: Belarus, Bulgaria, Czech Republic, Hungary, Poland, Republic of Moldova, Romania, Russian Federation, Slovakia, Ukraine

> Data Sources: United Nations Population Division, International Labor Organization, OECD, the World Bank, the CIA World Factbook, Baxter Consulting Group Calculations